Human Noggin Protein

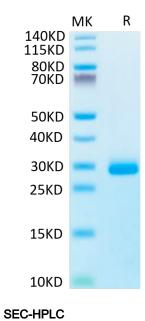
Cat. No. NOG-HM001

ϗͶϲϿ·ႮႽ

Description	
Source	Recombinant Human Noggin Protein is expressed from CHO without tag.
	It contains GIn28-Cys232.
Accession	Q13253
Molecular Weight	The protein has a predicted MW of 23.05 kDa. Due to glycosylation, the protein migrates to 30-36 kDa based on Bis-Tris PAGE result.
Endotoxin	Less than 0.05EU per µg by the LAL method.
Purity	> 95% as determined by Bis-Tris PAGE
Formulation and S	Storage
Formulation	Lyophilized from 0.22µm filtered solution in PBS (pH 7.4). Normally 8% trehalose is added as protectant before lyophilization.
Reconstitution	Centrifuge the tube before opening. Reconstituting to a concentration more than 100 μg/ml is recommended. Dissolve the lyophilized protein in distilled water.
Storage	-20 to -80°C for 12 months as supplied from date of receipt80°C for 3 months after reconstitution.Recommend to aliquot the protein into smaller quantities for optimal storage. Please minimize freeze-thaw cycles.
Background	
	Noggin is an antagonist of bone morphogenetic proteins (BMP), being indispensable for certain developmental events.Noggin expression positively correlated with EGFR expression in both GC cell line models and The Cancer Genome Atlas human GC cohort. Targeting EGFR and its downstream pathways diminished cell proliferation which was promoted by Noggin. Noggin promotes the proliferation of GC cells by upregulating EGFR and enhancing a vicious circle formed by βcatenin, EGFR, ERK and Akt.
Assess Data	

Assay Data

Bis-Tris PAGE



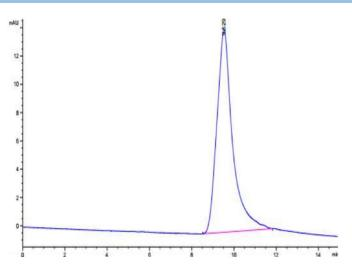
Human Noggin on Bis-Tris PAGE under reduced condition. The purity is greater than 95%.

Human Noggin Protein

Cat. No. NOG-HM001

Assay Data

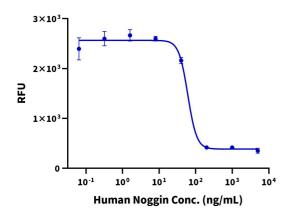




The purity of Human Noggin is greater than 95% as determined by SEC-HPLC.

Cell Based Assay





Measured by its ability to inhibit BMP-4-induced alkaline phosphatase production by ATDC5 mouse chondrogenic cells. The ED50 for this effect is 4-80 ng/mL in the presence of 50 ng/mL of recombinant Human BMP4.